

5795 DE GASPE AVENUE, #222 MONTREAL, QUEBEC, H2S 2X3 CANADA

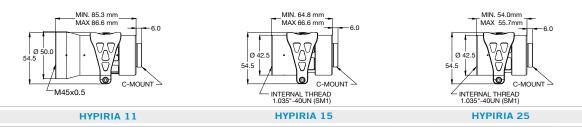
HypiRiaTM THE ONLY OBJECTIVE LENSES OPTIMIZED OVER THE 1 TO 2.9 µm BAND



The HypIRia line of objective lenses is a unique hybrid which combines the precision of scientific NIR spectroscopy and multi-band imaging with the flexibility and ruggedness required for industrial machine vision.

Inspired by the ZephIR, the HypIRia lens is optimized for laboratory-grade characterization in low-light over the 1 to 2.9 μ m band. Low chromatic aberration enables quality spectral measurements while a combination of a wide aperture and anti-reflective broadband coatings provide a balance of good signal to noise and throughput. HypIRia is optimized for a 30 μ m pixel sensor but has also proven adequate for a 15 μ m sensor such as the one found on the ZephIR 1.7.

An industry first, this remarkable lens is suitable for machine vision thanks to its sturdy stainless steel encapsulation resistant to thermal fluctuations, reliable manual fine focus and three focal length configurations. The last feature provides narrow to wide fields of view while maintaining competitive levels of barrel distortion.



OPTICAL CHARACTERISTIC

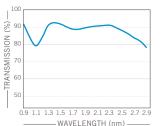
TECHNICAL SPECIFICATIONS

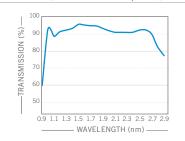
OPTICAL CHARACTERISTICS			
Focal length (mm)	11.0 mm	15.0 mm	25.3 mm
F-number	2.1	2.1	2.6
Image size	Diameter: 12.3 mm	Diameter: 12.3 mm	Diameter: 12.3 mm
Spectral range	1 - 2.9 µm	1 - 2.9 μm	1 - 2.9 µm
Optical output	Telecentric ± 2.9° (image space)	Telecentric ± 1.1° (image space)	Telecentric ± 0.1° (image space)
RMS Spot radius*	11.2 μm	10.4 µm	8.8 µm
Maximum working distance	Infinity	Infinity	Infinity
Minimum working distance (mm)	300	300	300
Full Diagonal Angle of View	60.4°	44.6°	27.6°
Н	47.2°	34.8°	21.7°
V	37.8°	27.8°	17.5°
Full diagonal FOV @ 1m distance	1164 mm	820 mm	491 mm
MTF-50 on the sensor (I/mm)	19	21	25
Distorsion	< 5%	< 5%	< 5%

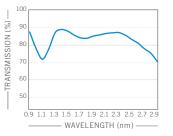
MECHANICAL CHARACTERISTICS

Dimensions	(mm) 55.5	x 50 x 92	54.5 x 48 x 70	54.5 x 48 x 60
N	lount C	Mount	C-Mount	C-Mount
	eight ().6 kg	0.5 kg	0.4 kg
Front Filter TI	nread M4	5 x 0.5	1.035-40 UNS-2A	1.035-40 UNS-2A
			(Thorlabs SM1 Compatible)	(Thorlabs SM1 Compatible)

*Average over the whole image and all wavelengths







www.photonetc.com

© 2019 Photon etc. Inc. All rights reserved.



5795 DE GASPE AVENUE, #222 MONTREAL, QUEBEC, H2S 2X3 CANADA

ZephIR Infrared cameras





TECHNICAL SPECIFICATIONS	ZEPHI	R 2.5	ZEPHIR 2.9		
Focal Plane Array (FPA)	HgCdTe		HgCdTe		
FPA size	320 x 256		320 x 256		
Pixel size	30	μm	30 μm		
Spectral range	0.85 - 2.5 µm		0.85 - 2.9 μm		
Dark Current	4.8 pA or 30 Mē/px/s (measured with a target at room temperature and sensor at -80 °C)		54 pA or 340 Mē/px/s (measured with a target at room temperature and sensor at -80 °C)		
Gain Setting	High Gain 10.30 ē/ADU	<i>Low Gain</i> 216 ē/ADU	High Gain 10.30 ē/ADU	<i>Low Gain</i> 216 ē/ADI	
Readout Noise	150 ē	1650 ē	150 ē	1650 ē	
Full Well Capacity	168 kē	3.5 Mē	168 kē	3.5 Mē	
Readout Modes	ITR		ITR		
Digitization	14 bits		14 bits		
Full Frame Rate	Up to 3		Up to 340 fps		
Peak responsivity	1.8 A/W @ 2450 nm		1.56 A/W @ 2700 nm		
Quantum Efficiency	Up to 85%		Up to 85%		
Operability (typical)	>98.5%		>98.5%		
Integration Time Range	1 μs to 100 ms (low gain)		1 μs to 10 ms (low gain)		
Cooling	TEC 4 stages, forced air		TEC 4 stages, forced air		
FPA Operating Temperature	-80 °C		-80 °C		
Cool Down Time	10 minutes		10 minutes		
Ambient Temperature Range	10 °C to 35 °C		10 °C to 35 °C		
Cold Shield	f#/1.5		f#/1.5		
Computer Interface	CameraLink™ or USB3		CameraLink™ or USB3		
External Control	On demand		On demand		
Power Supply Requirement	12 VDC	C@ 5A	12 VDC @ 5A		
Physical Dimensions	169 x 130 x	97.25 mm	169 x 130 x 97.25 mm		
Weight	2.6	kg	2.6 kg		
Certification	CE		CE		