

## High-efficiency Fiber Stretcher



PZ1-RC

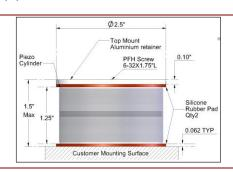
The **OPTIPHASE** PZ2 provides the most extensive stretch of our stretcher product family. It is a fiber wound piezoelectric element for use in a wide range of optical interferometric measurement and sensing system applications. Typical uses include open loop demodulation, sensor simulation, white-light scanning interferometry and large angle modulation of


interferometric phase. The PZ2 is ideal for use in OCT [Optical Coherence Tomography] and OCDR [Optical Coherence Domain Reflectometry] applications requiring scattering or boundary definition measurements.



Optiphase's expertise in the design, manufacture and use of all-fiber interferometers has produced a unique multi-layer winding approach resulting in an enhanced modulation function while maintaining a high operational frequency [see charts]. PZ2 Fiber Stretchers are available

with SM, commercial PM [PANDA or Bowtie] or RC [SM Reduced Cladding] fiber types. Fiber stretchers with connectors are housed in an enclosure, making set-up and use quick and easy. These fiber stretchers are unique in that they do not require proprietary drivers. For most low voltage applications (< ± 15V) our stretchers can be driven by standard electronics such as signal generators, op-amps or other laboratory equipment without modification. For more information on how to drive PZ2 stretchers see page 2.





### Bare Lead Fiber Stretcher with Mounting Kit

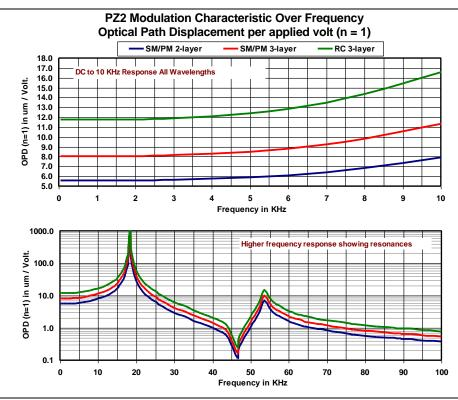
Fiber stretchers with bare leads are not enclosed and include a convenient mounting kit consisting of a top mount aluminum retainer and two silicone rubber pads. The Mounting Kit includes top or bottom mount.

Specifications								
PZ2 FIBER STRETCHER	SM FIBER 2-LAYER	SM FIBER 3-LAYER	PM FIBER 2-LAYER	PM FIBER 3-LAYER	RC FIBER 3-LAYER			
Operational Wavelengths	780 - 1625 nm	780 - 1625 nm	780 to 1625 nm	780 to 1625 nm	780 to 1625 nm			
	35.4 / $\lambda$ radians/V where $\lambda$	51 / $\lambda$ radians/V where $\lambda$	35.4 / $\lambda$ radians/V where $\lambda$	51 / $\lambda$ radians/V where $\lambda$	74.3 / $\lambda$ radians/V where $\lambda$			
Modulation Constant [< 5 KHz]	wavelength in µm Example: =22.8 radians/V @ 1.550 um	wavelength in µm Example: = 32.9 radians/V @ 1.550 um	wavelength in μm Example: = 45.3 radians/V @.0.78 μm	wavelength in μm Example: = 65.3 radians/V @,0.78 μm	wavelength in μm Example: = XX radians/V @ 1.550 um			
Fiber Stretch	3.8 µm / Volt	5.5 µm / Volt	3.8 µm / Volt	5.5 µm / Volt	8.0 µm / Volt			
Optical Path Displacement	5.6 μm / Volt	8.1 μm / Volt	5.6 μm / Volt	8.1 μm / Volt	11.8 μm / Volt			
Time Delay	0.019 ps / Volt	0.027 ps / Volt	0.019 ps / Volt	0.027 ps / Volt	0.039 ps / Volt			
Fiber Length	40 meters inclusive	60 meters inclusive	40 meters inclusive	60 meters inclusive	82 meters inclusive			
Fiber Wind	2-layer	3-layer	2-layer	3-layer	3-layer			
Fiber Type [See chart pg. 2]	SM [various]	245 um jacket	PM [various] 245 um jacket		RC SMF [80/165] 165 um jacke			
Extinction Ratio	Not applicable ≤ - 20 dB typical			B typical	Not applicable			
Optical Loss	$\leq$ 0.5 dB, typical 0.2 dB (excluding connectors)							
Maximum Voltage Range	± 400V up to 300 Hz, then derate -6 dB per octave							
Frequency Range	See chart page 2, specified at 1550 nm							
Linearity error (typ)	Drive < 30V p-p: < 0.5%   Drive < 100 V p-p): < 1.%   Full scale: < 3%							
Impedance [below resonance]	Capacitance 92 nF nominal, floating							
Electrical Interface	Open stretcher: 18 inches, flying leads, #30   Enclosed stretcher: Isolated BNC							
Drive Polarity	Open stretcher: blue wire positive for positive stretch   Enclosed stretcher: Positive voltage for positive stretch							
Connector Options	Open stretcher: 1 meter bare fiber leads   Enclosed stretcher: FC/PC or FC/APC							
Operational Temperature Range	0° to 70° C							
DIMENSIONS & WEIGHT								
Open Fiber Stretcher	2.5" Diameter x 1.5" High [ nominal without mounting surface ]; 80 grams							
Enclosed Fiber Stretcher	Enclosure: 4" W x 6" L x 1.75" H; 16 oz; Mount hole centers (4 places) at "3.5" X" "6.375", hole size 0.156" diameter							
MOUNTING KIT	INCLUDED WITH OPEN STRETC	CHER						
Top Mount Aluminum Retainer	2.5 inch diameter, 0.1 inch t							
Silicone Rubber Pads	2.5 inch diameter, 0.0625 inch thickness [qty 2]				Made in U.S.A.			
Screw	#6-32 flathead screw, cut to 0.93 inch or less [qty 1]							

Optiphase – A Halliburton Service • 7652 Haskell Avenue • Van Nuys, CA 91406 • tel: 818-376-7222 • fax: 818-782-0999 • www.optiphase.com



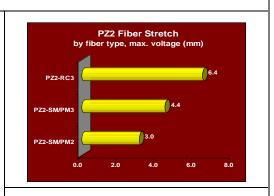
# Performance & Use

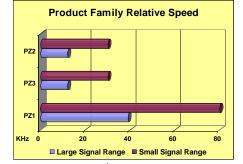


#### **PZ2 Fiber Stretcher Models**

Model	Description
PZ2-SMF2-O	High-efficiency stretcher, 2-layer SMF28 fiber, bare leads, open, mounting kit
PZ2-SMF2-PC-E	High-efficiency stretcher, 2-layer SMF28 fiber, FC/PC connectors, enclosed
PZ2-SMF2-APC-E	High-efficiency stretcher, 2-layer SMF28 fiber, FC/APC connectors, enclosed
PZ2-SM2-O-XXX	High-efficiency stretcher, 2-layer SM fiber, bare leads, open, mounting kit
PZ2-SM2-PC-E-XXX	High-efficiency stretcher, 2-layer SM fiber, FC/PC connectors, enclosed
PZ2-SM2-APC-E-XXX	High-efficiency stretcher, 2-layer SM fiber, FC/APC connectors, enclosed
PZ2-SMF3-O	High-efficiency stretcher, 3-layer SMF28 fiber, bare leads, open, mounting kit
PZ2-SMF3-PC-E	High-efficiency stretcher, 3-layer SMF28 fiber, FC/PC connectors, enclosed
PZ2-SMF3-APC-E	High-efficiency stretcher, 3-layer SMF28 fiber, FC/APC connectors, enclosed
PZ2-SM3-O-XXX	High-efficiency stretcher, 3-layer SM fiber, bare leads, open, mounting kit
PZ2-SM3-PC-E-XXX	High-efficiency stretcher, 3-layer SM fiber, FC/PC connectors, enclosed
PZ2-SM3-APC-E-XXX	High-efficiency stretcher, 3-layer SM fiber, FC/APC connectors, enclosed
PZ2-PM2-O- XXXY	High-efficiency stretcher, 2-layer PM fiber, bare leads, open, mounting kit
PZ2-PM2-PC-E-XXXY	High-efficiency stretcher, 2-layer PM fiber, FC/PC connectors, enclosed
PZ2-PM2-APC-E-XXXY	High-efficiency stretcher, 2-layer PM fiber, FC/APC connectors, enclosed
PZ2-PM3-O- XXXY	High-efficiency stretcher, 3-layer PM fiber, bare leads, open, mounting kit
PZ2-PM3-PC-E-XXXY	High-efficiency stretcher, 3-layer PM fiber, FC/PC connectors, enclosed
PZ2-PM3-APC-E-XXXY	High-efficiency stretcher, 3-layer PM fiber, FC/APC connectors, enclosed
PZ2-RC3-O-XXX	High-efficiency stretcher, 3-layer RC fiber, bare leads, open, mounting kit
PZ2-RC3-PC-E-XXX	High-efficiency stretcher, 3-layer RC fiber, FC/PC connectors, enclosed
PZ2-RC3-APC-E-XXX	High-efficiency stretcher, 3-layer RC fiber, FC/APC connectors, enclosed

Part No. Designation and Fiber Types Used							
λ range (nm):	780-900	950-1200	1260-1400	1450-1625			
XXX =	850	980	131	155			
Y = P for PANDA; B for Bowtie							
SM / SMF	Corning HI-780	Corning HI-980	Corning SMF28e+				
RC	NA	NA	Draka Elite 80 um BendBright-XS				
PM-Panda	Corning PM 850	Corning PM 980	Corning PM 1300	Corning PM 1550			
PM-Bowtie	Fibercore HB800	Fibercore HB1000	Fibercore HB1250	Fibercore HB1500			





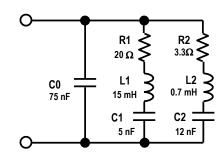
Large Signal = 70% of 1<sup>st</sup> Resonance Operation Small Signal = Frequencies extending past resonance, but at reduced modulation levels

#### **Designed for Bipolar Drive**

Optiphase fiber stretchers are designed to operate with a bipolar voltage drive. This is unique capability offers significantly greater convenience when compared to other approaches that mandate unipolar operation only with an offset voltage drive.

#### How to drive PZ2 stretchers

The equivalent circuit for the PZ2 fiber stretcher is shown below. At frequencies sufficiently below the first resonance (dc - 10 KHz) the effective impedance is capacitive, defined by C0+C1+C2, being approximately 92 nF. At 10 KHz, the magnitude of the impedance of this capacitance is 175 ohms. Most laboratory equipment or circuitry can be used to drive this load with no modifications.



#### **PZ2 Series Equivalent Impedance** DC - 10 KHz is approx C0 + C1 + C2 (= 92 nF) First Resonance (18 KHz) defined by R1, C1, L1

Second Resonance (110 KHz) defined by R1, C1, L1

Trademarks are property of their respective manufacturers.

Copyright © 2015 Optiphase – A Halliburton Service. All Rights Reserved. Product information is subject to change without notice. Rev. G 11.16.2015